

WEEKLY NEW BRUNSWICK INFLUENZA REPORT

Reporting period: September 10 to September 23 2017 (weeks 37 & 38)

Summary:

In New Brunswick, influenza activity remained at inter-seasonal levels in weeks 37 & 38

New Brunswick:

- There have been no positive influenza detections in weeks 37 & 38. To date this season, no influenza detections have been reported.
- There have been no influenza associated hospitalizations during weeks 37 & 38. So far this season, no influenza associated hospitalizations have been reported.
- The ILI consultation rate was 0.0 and 8.9 consultations per 1,000 patients visits, for week 37 & 38, respectively. ILI rates were within the expected levels for this time of year.
- No new ILI or influenza outbreaks were reported.

Canada:

- Influenza activity remains at interseasonal levels across the country. However, several indicators are above expected levels compared to previous seasons.
- In weeks 37-38, the majority of influenza detections continued to be A(H3N2). The percentage of laboratory tests positive for influenza is higher for this time of year compared to previous seasons.

International:

Seasonal influenza:

• Influenza activity remained at low levels in the temperate zone of the northern hemisphere. High levels of influenza activity continued to be reported in the temperate zone of the southern hemisphere and in some countries of South and South East Asia. In Central America and the Caribbean influenza activity continued to be reported in a few countries. Worldwide, influenza A(H3N2) viruses were predominating.

Emerging Respiratory Viruses:

- MERS CoV:
 - WHO: http://www.who.int/csr/disease/coronavirus_infections/en/
 - CDC: http://www.cdc.gov/coronavirus/mers/
- Avian Influenza:
 - WHO: www.who.int/csr/disease/avian_influenza/en/index.html

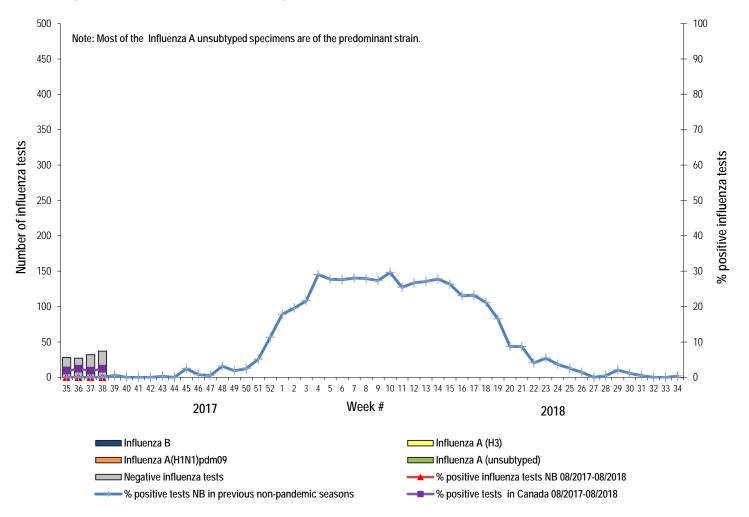
Note: Bi-weekly reports will continue until October 16, 2017.

1) Influenza Laboratory Data¹

- Influenza activity remained at inter-seasonal levels in weeks 37 & 38.
- No influenza detections were reported during weeks 37 & 38.
- Since the beginning of the season, no influenza detections were reported.

¹ Surveillance specimens are submitted by recruited New Brunswick Sentinel Practitioner Influenza Network (NB SPIN) practitioners, which are comprised of sites in Emergency Rooms, in Family Practice, in First Nations communities, in Nursing Home, in Universities and in Community Health Centers. Diagnostic specimens are submitted by physicians in the community/hospital setting. Influenza laboratory data is comprised of results from surveillance and diagnostic specimens. All laboratory specimens are tested using a real-time PCR assay, which is a rapid detection method designed for detection of all known variants of influenza A and B. All laboratory-confirmed cases are reported for the week when laboratory confirmation was received.

<u>Graph 1</u>: Number and percent of positive influenza specimens in New Brunswick by week, up to September 23 2017 (data source: G. Dumont Lab results)



<u>Table 1</u>: Positive influenza test results by Health Region, in New Brunswick for reporting week, cumulative current and previous seasons. (data source: G. Dumont lab results up to September 23 2017)

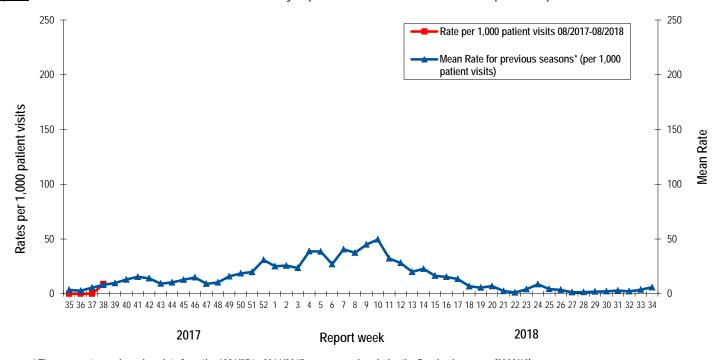
Zone	Reporting period: September/10/2017-September/23/2017					Cumulative: (2017/2018 season) Aug./27/2017 –Sept./23/2017				Cumulative: (2016/2017 season)						
										Aug./28/2016 – Aug./26/2017						
	Activity level ²	А				В	A B				АВ					
		A(H3)	(H1N1) pdm09	Unsubtyped / Other	A Total	Total	A(H3)	(H1N1) pdm09	Unsubtyped / Other	A Total	Total	(H3)	(H1N1) pdm09	Unsubtyped / Other	A Total	Total
Zone 1	No activity	0	0	0	0	0	0	0	0	0	0	76	0	504	580	90
Zone 2	No activity	0	0	0	0	0	0	0	0	0	0	21	1	77	99	8
Zone 3	No activity	0	0	0	0	0	0	0	0	0	0	25	0	117	142	23
Zone 4	No activity	0	0	0	0	0	0	0	0	0	0	18	0	32	50	6
Zone 5	No activity	0	0	0	0	0	0	0	0	0	0	2	0	3	5	6
Zone 6	No activity	0	0	0	0	0	0	0	0	0	0	27	0	62	89	11
Zone 7	No activity	0	0	0	0	0	0	0	0	0	0	21	0	52	73	16
Tota	Total NB		0	0	0	0	0	0	0	0	0	190	1	847	1038	160

² Influenza activity level definition is available on the PHAC FluWatch website: http://healthycanadians.qc.ca/diseases-conditions-maladies-affections/disease-maladie/flu-grippe/surveillance/season-definitions-saison-eng.php

ILI Consultation Rates³

- During weeks 37 & 38, the ILI consultation rate was 0.0 and 8.9 consultations per 1,000 patients visits for weeks 37 & 38 respectively. ILI rates were within the expected levels for this time of year.
- During week 37 & 38, the sentinel response rate was 25% and 29%, respectively, for both the FluWatch sentinel physicians and the NB SPIN practitioners.

Graph 2: ILI Consultation Rates in New Brunswick, by report week, season 2017/18 compared to previous seasons*



^{*} The mean rate was based on data from the 1996/97 to 2016/2017 seasons and excludes the Pandemic season (2009/10).

3) ILI and Laboratory-Confirmed Outbreak Data

<u>Table 2</u>: ILI activity/outbreaks in New Brunswick nursing homes and schools for the reporting week, current and previous seasons.

	September	Reporting period: /10/2017–September/2	Cumulative # of outbreaks	Cumulative # of outbreaks		
	Lab-confirmed outbreaks in Nursing homes ⁴	ILI school outbreaks ⁵	Lab-confirmed outbreaks in Other settings ⁴	season 2017-2018	season 2016-2017	
Zone 1	0 out of 13	0 out of 74	0	0	3	
Zone 2	0 out of 16	0 out of 81	0	0	5	
Zone 3	0 out of 14	0 out of 95	0	0	14	
Zone 4	0 out of 6	0 out of 22	0	0	0	
Zone 5	0 out of 2	0 out of 18	0	0	1	
Zone 6	0 out of 9	0 out of 35	0	0	0	
Zone 7	0 out of 4	0 out of 27	0	0	2	
Total NB	0 out of 64	0 out of 352	0	0	25	

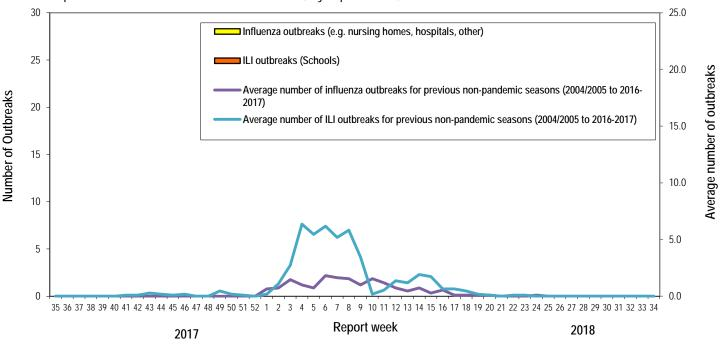
³ A total of 28 practitioner sites (16 FluWatch sentinel physicians and 12 NB SPIN sites) are recruited this season to report the number of ILI patients and total patient consultations one day during a reporting week.

4

⁴ Two or more ILI cases within a seven day period, including at least one laboratory-confirmed case of influenza. Outbreaks are reported in the week when laboratory confirmation is received.

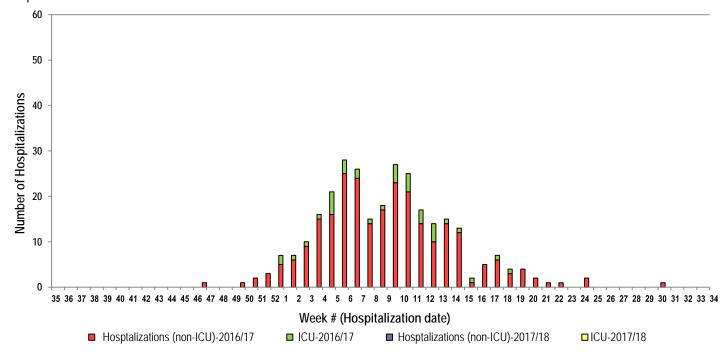
⁵ Schools reporting greater than 10% absenteeism which is likely due to ILI.

<u>Graph 3</u>: Number of Influenza Outbreaks (nursing homes, hospitals, other) and ILI Outbreaks (schools) reported to Public Health in New Brunswick, by report week, season 2017/18.



4) Influenza associated Hospitalization⁶ and Death⁷ Surveillance⁸

<u>Graph 4</u>: Influenza associated Hospitalizations and ICU admissions in New Brunswick, by week of hospitalization for current and past season.*



^{*}Those who had been hospitalized 15 days or more prior to laboratory confirmation date were excluded from the graph

^{**} No deaths have been reported so far in season 2017-2018.

 $^{^{6}}$ Hospitalizations (including ICU admissions) are influenza associated; they may or may not be due to influenza.

 $^{^{7}\,}$ Deaths are influenza associated; influenza may not be the direct cause of death.

⁸ In early January 2014, the Office of the Chief Medical Officer of Health implemented a new provincial surveillance system in collaboration with the Regional Health Authorities to monitor influenza-associated hospitalizations, intensive care unit admissions and deaths.

National Flu Watch Program - Additional information on influenza activity in Canada and around the world is available on the Public Health Agency of Canada's website at: http://www.phac-aspc.gc.ca/fluwatch/

Other Links:

World-http://www.who.int/influenza/surveillance_monitoring/updates/latest_update_GIP_surveillance/en/index.html

Europe: http://www.ecdc.europa.eu/en/healthtopics/seasonal_influenza/epidemiological_data/Pages/Weekly_Influenza_Surveillance_Overview.aspx

PAHO: http://new.paho.org/hq/index.php?option=com_content&task=blogcategory&id=805&Itemid=569]

Australia: http://www.health.gov.au/internet/main/publishing.nsf/Content/cda-surveil-ozflu-flucurr.htm]

New Zealand: [http://www.surv.esr.cri.nz/virology/influenza_weekly_update.php

Argentina: : http://www.msal.gov.ar/
South Africa: http://www.nicd.ac.za/
US: www.cdc.gov/flu/weekly/

Prepared by the Communicable Disease Control Unit Office of the Chief Medical Officer of Health, Tel: (506) 444-3044