

# WEEKLY NEW BRUNSWICK INFLUENZA REPORT

Reporting period: December 29 2013 to January 4 2014 (week 1)

## Summary:

# In New Brunswick, continued increase in percent positive lab results since week 51 and influenza A (H1N1)pdm09 predominates

## New Brunswick:

- There have been 61 positive influenza detections during week 1, 57 were A(H1N1)pdm09, 2 were A (unsubtyped) and 2 were influenza B.
- The ILI consultation rate was low and was below the expected levels for this time of year.
- No new influenza or ILI outbreaks were reported.

#### Canada:

- Influenza activity in Canada continued to increase with increases in laboratory detections of influenza, ILI consultations, hospitalizations with influenza and prescriptions for influenza antivirals. A(H1N1)pdm09 remains the predominant virus subtype this season.
- 2308 laboratory detections of influenza were reported during week 1, proportion of positive tests was 28.4%.
- The ILI consultation rate increased but is still within the expected levels for this time of year. Nine new influenza outbreaks were reported, 8 in long-term care facilities and 1 in a hospital.

#### International:

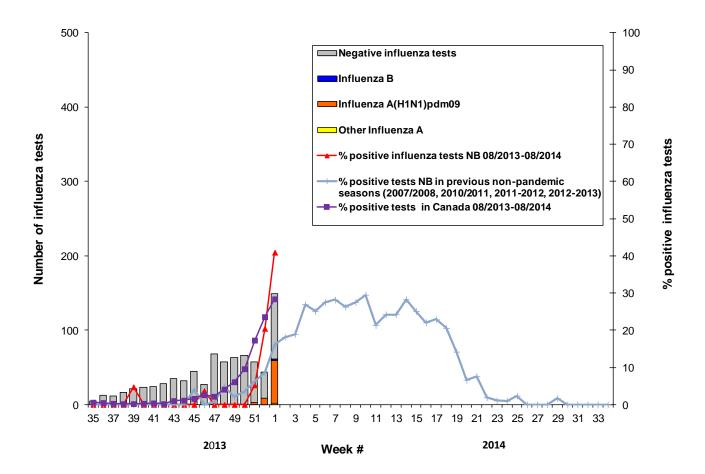
- <u>Human infection with Avian Influenza:</u> As of January 9 2013, the WHO reported a total of 155 laboratory-confirmed cases of human infection with an avian influenza A (H7N9) virus in China including 48 deaths. Disease onset (for 145 cases) was between February and January 2014. There is no evidence of sustained human-to-human transmission.
- MERS-CoV: Since April 2012, 178 laboratory-confirmed cases have been reported from Saudi Arabia, Qatar, Jordan, United Arab Emirates, Kuwait, United Kingdom, Oman, France, Germany, Tunisia and Italy. Among the 178 cases, 75 were fatal. Onset of illness was between April 2012 and December 2013.
- Novel influenza A viruses:
  - Since summer 2013, the United States reported 21 new cases of human infection with variant influenza A viruses (19 H3N2v and 2 H1N1v) from Illinois, Indiana, Ohio, Michigan, Arkansas and Iowa. No human-to-human transmission has been identified. All have reported close contact with swine.

## 1) <u>Influenza Laboratory Data</u><sup>1</sup>

- Continued increase in percent positive lab results since week 51 and A (H1N1)pdm09 predominates.
- 61 influenza detections were reported during this current reporting period.
- Since the beginning of the season, 75 positive influenza detections were reported, 69 influenza A (H1N1)pdm09, 1 influenza A (H3), 3 influenza A (unsubtyped) and 2 influenza B.

Surveillance specimens are submitted by recruited New Brunswick Sentinel Practitioner Influenza Network (NB SPIN) practitioners, which are comprised of 8 sites in Emergency Rooms, 3 sites in Family Practice, 2 sites in First Nations communities, 1 site in a Nursing Home, 3 sites in Universities and 8 sites in Community Health Centers. Diagnostic specimens are submitted by physicians in the community/hospital setting. Influenza laboratory data is comprised of results from surveillance and diagnostic specimens. All laboratory specimens are tested using a real-time PCR assay, which is a rapid detection method designed for detection of all known variants of influenza A and B. All laboratory-confirmed cases are reported for the week when laboratory confirmation was received.

<u>Graph 1</u>: Number and percent of positive influenza specimens in New Brunswick, by week, up to January 4 2014 (data source: G. Dumont lab results)



<u>Table 1</u>: Positive influenza test results by Health Region in New Brunswick up to January 4 2014 (data source: G. Dumont lab results)

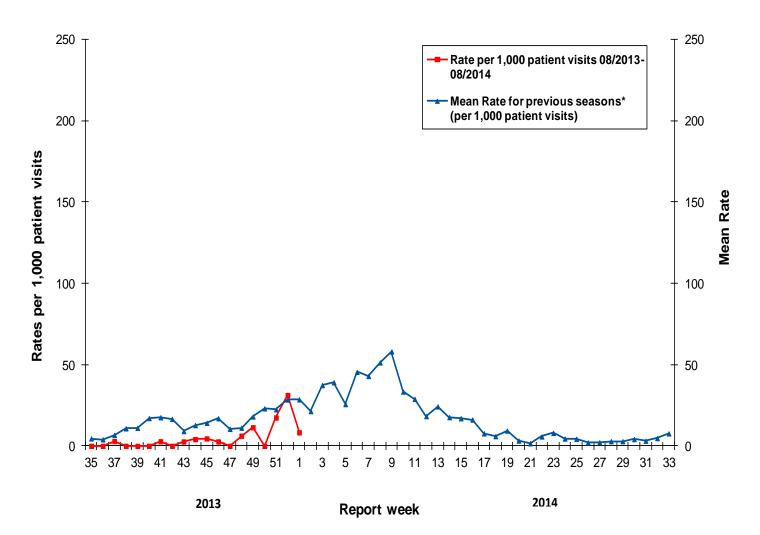
Region	Reporting period:  Dec./29/2013–Jan./04/2014						Cumulative: (2013/2014 season) Aug./25/2013 –Jan./04/2014					Cumulative: (2012/2013 season) Aug./26/2012 – Aug./24/2013					
		А				В		A B				АВ		В			
	Activity level <sup>2</sup>	A(H1)	A(H3)	(H1N1) pdm09	unsubt yped		Total	A(H1)	A(H3)	(H1N1) pdm09	unsubt yped		Total	Non- (H1N1) pdm09	(H1N1) pdm09		Total
Region 1	Sporadic	0	0	28	1	0	29	0	1	32	1	0	34	527	13	18	558
Region 2	Sporadic	0	0	10	0	0	10	0	0	11	1	0	12	211	3	8	222
Region 3	Sporadic	0	0	8	1	0	9	0	0	11	1	0	12	85	9	1	95
Region 4	Sporadic	0	0	6	0	2	8	0	0	8	0	2	10	168	5	3	176
Region 5	Sporadic	0	0	0	0	0	0	0	0	0	0	0	0	20	1	7	28
Region 6	Sporadic	0	0	5	0	0	5	0	0	6	0	0	6	252	5	50	307
Region 7	No activity	0	0	0	0	0	0	0	0	1	0	0	1	89	2	11	102
Total NB		0	0	57	2	2	61	0	1	69	3	2	75	1352	38	98	1488

 $<sup>^2 \</sup> Influenza \ activity \ level \ definition \ is \ available \ on \ the \ PHAC \ FluWatch \ website: \ \underline{http://www.phac-aspc.gc.ca/fluwatch/13-14/def13-14-eng.php}$ 

## 2) ILI Consultation Rates<sup>3</sup>

- During week 1, the ILI consultation rate was 8.3 consultations per 1,000 patient visits, and was below the expected levels for this time of year.
- During week 1, the sentinel response rate was 29% for both the FluWatch sentinel physicians and the NB SPIN practitioners.

<u>Graph 2</u>: ILI Consultation Rates in New Brunswick, by report week, season 2013/14 compared to previous seasons\*



<sup>\*</sup> The mean rate was based on data from the 1996/97 to 2012/2013 seasons and excludes the Pandemic season (2009-2010).

<sup>&</sup>lt;sup>3</sup> A total of 34 practitioner sites (19 FluWatch sentinel physicians and 15 NB SPIN sites) are recruited this season to report the number of ILI patients and total patient consultations one day during a reporting week.

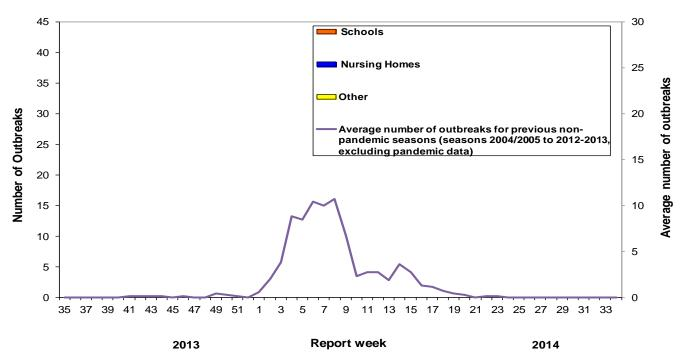
# 3) ILI and Laboratory-Confirmed Outbreak Data

Table 2: ILI activity/outbreaks in New Brunswick nursing homes and schools for the reporting week, current and previous seasons.

	D	Reporting period: ec./29/2013–Jan./04/201	Cumulative # of	Cumulative # of outbreaks		
	Lab-confirmed outbreaks in Nursing Homes*	Schools reporting ILI outbreaks**	Lab-confirmed outbreaks in Other Settings*	outbreaks season 2013-2014	season 2012-2013	
Region 1	0 out of 13	0 out of 74	0	0	15	
Region 2	0 out of 15	0 out of 81	0	0	38	
Region 3	0 out of 14	0 out of 95	0	0	20	
Region 4	0 out of 6	0 out of 22	0	0	2	
Region 5	0 out of 2	0 out of 18	0	0	6	
Region 6	0 out of 9	0 out of 35	0	0	23	
Region 7	0 out of 4	0 out of 27	0	0	10	
Total NB	0 out of 63	0 out of 352	0	0	114	

<sup>\*</sup>Two or more ILI cases within a seven day period, including at least one laboratory-confirmed case of influenza. Outbreaks are reported in the week when laboratory confirmation is received.

Graph 3: Number of Influenza Outbreaks in Nursing Homes<sup>1</sup> and ILI Outbreaks in Schools<sup>2</sup> reported to Public Health in New Brunswick, by report week, season 2013/14.



<sup>&</sup>lt;sup>1</sup> The National FluWatch definition of an outbreak in a nursing home is stated as two or more cases of ILI within a seven-day

<sup>\*\*</sup>Schools reporting greater than 10% absenteeism (or absenteeism that is higher (e.g. >5-10%) than expected level as determined by school or Public Health Authority) which is likely due to ILI.

period, including at least one laboratory confirmed case.

The National FluWatch definition of an ILI outbreak in a school is stated as absenteeism greater than 10% (or absenteeism that is higher (e.g.>5-10%) than expected level as determined by school or Public Health Authority) which is likely due to ILI.

National Flu Watch Program - Additional information on influenza activity in Canada and around the world is available on the Public Health Agency of Canada's website at: http://www.phac-aspc.gc.ca/fluwatch/

## Other Links:

World-http://www.who.int/influenza/surveillance monitoring/updates/latest update GIP surveillance/en/index.html

Europe: http://www.euroflu.org/cgi-files/bulletin\_v2.cgi and

http://www.ecdc.europa.eu/en/healthtopics/seasonal\_influenza/epidemiological\_data/Pages/Weekly\_Influenza\_Surveillance\_Overview.a

spx

PAHO: <a href="http://new.paho.org/hq/index.php?option=com\_content&task=blogcategory&id=805&Itemid=569">http://new.paho.org/hq/index.php?option=com\_content&task=blogcategory&id=805&Itemid=569</a>]

Australia: <a href="http://www.health.gov.au/internet/main/publishing.nsf/Content/cda-surveil-ozflu-flucurr.htm">http://www.health.gov.au/internet/main/publishing.nsf/Content/cda-surveil-ozflu-flucurr.htm</a>]

New Zealand: [http://www.surv.esr.cri.nz/virology/influenza\_weekly\_update.php

Argentina: : <a href="http://www.msal.gov.ar/">http://www.msal.gov.ar/</a> South Africa: <a href="http://www.nicd.ac.za/">http://www.nicd.ac.za/</a> US: <a href="http://www.nicd.ac.za/">www.cdc.gov/flu/weekly/</a>

> Prepared by the Communicable Disease Control Unit Office of the Chief Medical Officer of Health, Tel: (506) 444-3044