

# WEEKLY NEW BRUNSWICK INFLUENZA REPORT

Reporting period: December 15 to December 28 2013 (weeks 51 & 52)

### **Summary:**

### In New Brunswick, increase in percent positive lab results since week 50

### New Brunswick:

- There have been 12 positive influenza detections during weeks 51 & 52.
- The ILI consultation rate was low and was within the expected levels for both weeks.
- No new influenza or ILI outbreaks were reported.

#### Canada:

- Influenza activity in Canada continued to increase sharply with increases in laboratory detections of influenza, ILI consultations, hospitalizations with influenza and prescriptions for influenza antivirals.
- 1906 laboratory detections of influenza were reported during weeks 51 & 52, proportion of positive tests was 17.3% in week 51 and 23.6% in week 52.
- The ILI consultation rate decreased in week 51 but increased slightly in week 52. Three new influenza outbreaks were reported in week 51 (1 in a long-term care facility and 2 in hospitals) and ten were reported in week 52 (8 in long-term care facilities and 2 in hospitals).

#### International:

- <u>Human infection with Avian Influenza:</u> As of January 7 2013, the WHO reported a total of 152 laboratory-confirmed cases of human infection with an avian influenza A (H7N9) virus in China including 48 deaths. Disease onset (for 142 cases) was between February and December 2013. There is no evidence of sustained human-to-human transmission.
- <u>MERS-CoV</u>: Since April 2012, 177 laboratory-confirmed cases have been reported from Saudi Arabia, Qatar, Jordan, United Arab Emirates, Kuwait, United Kingdom, Oman, France, Germany, Tunisia and Italy. Among the 177 cases, 74 were fatal. Onset of illness was between April 2012 and December 2013.
- Novel influenza A viruses:
  - Since summer 2013, the United States reported 21 new cases of human infection with variant influenza A viruses (19 H3N2v and 2 H1N1v) from Illinois, Indiana, Ohio, Michigan, Arkansas and Iowa. No human-to-human transmission has been identified. All have reported close contact with swine.
  - One case of human infection with the novel influenza A (H10N8) was reported in China. Patient had underlying medical conditions and a history of exposure to live poultry. Patient was admitted to hospital and died. This is the first time influenza A (H10N8) has been identified in humans.

### 1) <u>Influenza Laboratory Data¹</u>

- Increase in percent positive lab results since week 50.
- 12 influenza detections were reported during this current reporting period.
- Since the beginning of the season, 14 positive influenza detections were reported, 12 influenza A (H1N1)pdm09, 1 influenza A (H3) and 1 influenza A (unsubtyped).

<sup>&</sup>lt;sup>1</sup> Surveillance specimens are submitted by recruited New Brunswick Sentinel Practitioner Influenza Network (NB SPIN) practitioners, which are comprised of 8 sites in Emergency Rooms, 3 sites in Family Practice, 2 sites in First Nations communities, 1 site in a Nursing Home, 3 sites in Universities and 8 sites in Community Health Centers. Diagnostic specimens are submitted by physicians in the community/hospital setting. Influenza laboratory data is comprised of results from surveillance and diagnostic specimens. All laboratory specimens are tested using a real-time PCR assay, which is a rapid detection method designed for detection of all known variants of influenza A and B. All laboratory-confirmed cases are reported for the week when laboratory confirmation was received.

<u>Graph 1</u>: Number and percent of positive influenza specimens in New Brunswick, by week, up to December 28 2013 (data source: G. Dumont lab results)

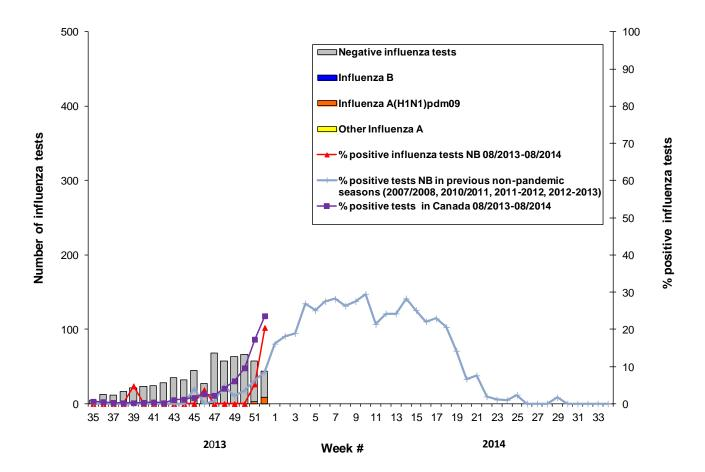


Table 1: Positive influenza test results by Health Region in New Brunswick up to December 28 2013 (data source: G. Dumont lab results)

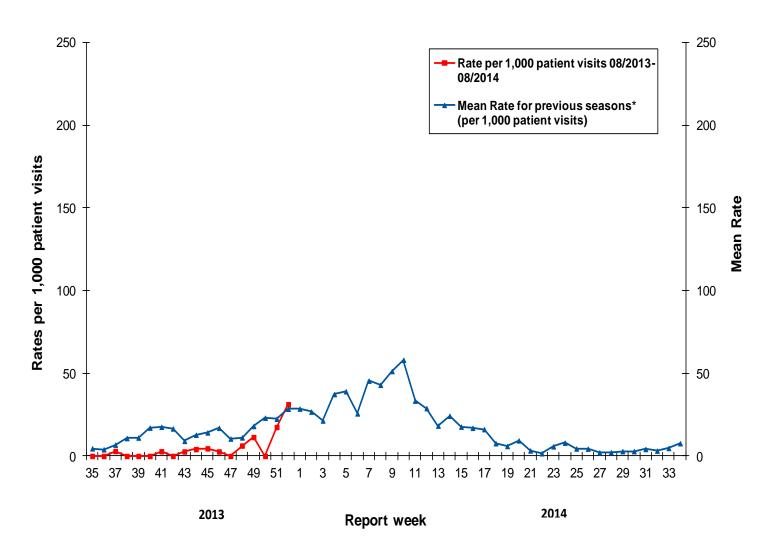
| Region   | Reporting period:  Dec./15/2013-Dec./28/2013 |       |       |                 |                |   | Cumulative: (2013/2014 season)  Aug./25/2013 –Dec./28/2013 |       |       |                 |                | Cumulative:<br>(2012/2013 season)<br>Aug./26/2012 –<br>Aug./24/2013 |       |                         |                 |    |       |
|----------|--|-------|-------|-----------------|----------------|---|--|-------|-------|-----------------|----------------|---|-------|-------------------------|-----------------|----|-------|
|          |  | А     |       |                 |                | В |  | АВВ   |       |                 |                | АВВ   |       |                         |                 |    |       |
|          | Activity<br>level <sup>2</sup>               | A(H1) | A(H3) | (H1N1)<br>pdm09 | unsubt<br>yped |   | Total  | A(H1) | A(H3) | (H1N1)<br>pdm09 | unsubt<br>yped |   | Total | Non-<br>(H1N1)<br>pdm09 | (H1N1)<br>pdm09 |    | Total |
| Region 1 | Sporadic                                     | 0     | 0     | 3               | 0              | 0 | 3  | 0     | 1     | 4               | 0              | 0   | 5     | 527                     | 13              | 18 | 558   |
| Region 2 | Sporadic                                     | 0     | 0     | 1               | 1              | 0 | 2  | 0     | 0     | 1               | 1              | 0   | 2     | 211                     | 3               | 8  | 222   |
| Region 3 | Sporadic                                     | 0     | 0     | 3               | 0              | 0 | 3  | 0     | 0     | 3               | 0              | 0   | 3     | 85                      | 9               | 1  | 95    |
| Region 4 | Sporadic                                     | 0     | 0     | 2               | 0              | 0 | 2  | 0     | 0     | 2               | 0              | 0   | 2     | 168                     | 5               | 3  | 176   |
| Region 5 | No activity                                  | 0     | 0     | 0               | 0              | 0 | 0  | 0     | 0     | 0               | 0              | 0   | 0     | 20                      | 1               | 7  | 28    |
| Region 6 | Sporadic                                     | 0     | 0     | 1               | 0              | 0 | 1  | 0     | 0     | 1               | 0              | 0   | 1     | 252                     | 5               | 50 | 307   |
| Region 7 | Sporadic                                     | 0     | 0     | 1               | 0              | 0 | 1  | 0     | 0     | 1               | 0              | 0   | 1     | 89                      | 2               | 11 | 102   |
| Total NB |  | 0     | 0     | 11              | 1              | 0 | 12   | 0     | 1     | 12              | 1              | 0   | 14    | 1352                    | 38              | 98 | 1488  |

 $<sup>^2 \</sup> Influenza \ activity \ level \ definition \ is \ available \ on \ the \ PHAC \ FluWatch \ website: \ \underline{http://www.phac-aspc.gc.ca/fluwatch/13-14/def13-14-eng.php}$ 

## 2) ILI Consultation Rates<sup>3</sup>

- During weeks 51 & 52, the ILI consultation rate was 17.5 and 31.3 consultations per 1,000 patient visits, respectively, and was within the expected levels for this time of year.
- During weeks 51 & 52, the sentinel response rate was 41% and 12%, respectively,, for both the FluWatch sentinel physicians and the NB SPIN practitioners.

<u>Graph 2</u>: ILI Consultation Rates in New Brunswick, by report week, season 2013/14 compared to previous seasons\*



<sup>\*</sup> The mean rate was based on data from the 1996/97 to 2012/2013 seasons and excludes the Pandemic season (2009-2010).

<sup>&</sup>lt;sup>3</sup> A total of 34 practitioner sites (19 FluWatch sentinel physicians and 15 NB SPIN sites) are recruited this season to report the number of ILI patients and total patient consultations one day during a reporting week.

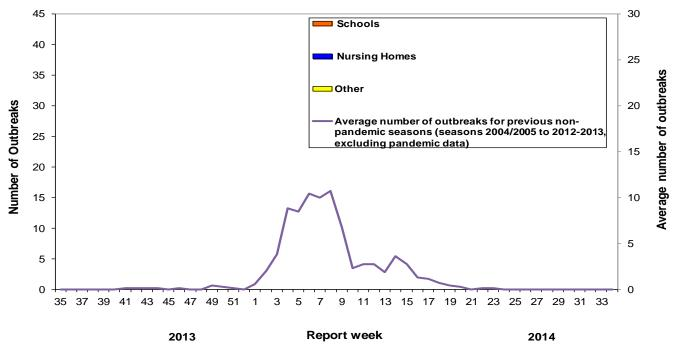
# 3) ILI and Laboratory-Confirmed Outbreak Data

<u>Table 2:</u> ILI activity/outbreaks in New Brunswick nursing homes and schools for the reporting week, current and previous seasons.

|          | De  | Reporting period:<br>ec./15/2013–Dec./28/20 | Cumulative # of                                  | Cumulative # of outbreaks     |                     |  |
|----------|---|---|--|-------------------------------|---------------------|--|
|          | Lab-confirmed<br>outbreaks in Nursing<br>Homes* | Schools reporting ILI outbreaks**           | Lab-confirmed<br>outbreaks in Other<br>Settings* | outbreaks season<br>2013-2014 | season<br>2012-2013 |  |
| Region 1 | 0 out of 13                                     | 0 out of 74                                 | 0  | 0                             | 15                  |  |
| Region 2 | 0 out of 15                                     | 0 out of 81                                 | 0  | 0                             | 38                  |  |
| Region 3 | 0 out of 14                                     | 0 out of 95                                 | 0  | 0                             | 20                  |  |
| Region 4 | 0 out of 6                                      | 0 out of 22                                 | 0  | 0                             | 2                   |  |
| Region 5 | 0 out of 2                                      | 0 out of 18                                 | 0  | 0                             | 6                   |  |
| Region 6 | 0 out of 9                                      | 0 out of 35                                 | 0  | 0                             | 23                  |  |
| Region 7 | 0 out of 4                                      | 0 out of 27                                 | 0  | 0                             | 10                  |  |
| Total NB | 0 out of 63                                     | 0 out of 352                                | 0  | 0                             | 114                 |  |

<sup>\*</sup>Two or more ILI cases within a seven day period, including at least one laboratory-confirmed case of influenza. Outbreaks are reported in the week when laboratory confirmation is received.

<u>Graph 3</u>: Number of Influenza Outbreaks in Nursing Homes<sup>1</sup> and ILI Outbreaks in Schools<sup>2</sup> reported to Public Health in New Brunswick, by report week, season 2013/14.



<sup>&</sup>lt;sup>1</sup> The National FluWatch definition of an outbreak in a nursing home is stated as two or more cases of ILI within a seven-day period, including at least one laboratory confirmed case.
<sup>2</sup> The National FluWatch definition of an ILI outbreak in a school is stated as absenteeism greater than 10% (or absenteeism that

<sup>\*\*</sup>Schools reporting greater than 10% absenteeism (or absenteeism that is higher (e.g. >5-10%) than expected level as determined by school or Public Health Authority) which is likely due to ILI.

is higher (e.g.>5-10%) than expected level as determined by school or Public Health Authority) which is likely due to ILI.

National Flu Watch Program - Additional information on influenza activity in Canada and around the world is available on the Public Health Agency of Canada's website at: http://www.phac-aspc.gc.ca/fluwatch/

### Other Links:

World-http://www.who.int/influenza/surveillance monitoring/updates/latest update GIP surveillance/en/index.html

Europe: http://www.euroflu.org/cgi-files/bulletin\_v2.cgi and

http://www.ecdc.europa.eu/en/healthtopics/seasonal\_influenza/epidemiological\_data/Pages/Weekly\_Influenza\_Surveillance\_Overview.a

spx

PAHO: <a href="http://new.paho.org/hq/index.php?option=com\_content&task=blogcategory&id=805&Itemid=569">http://new.paho.org/hq/index.php?option=com\_content&task=blogcategory&id=805&Itemid=569</a>]

Australia: <a href="http://www.health.gov.au/internet/main/publishing.nsf/Content/cda-surveil-ozflu-flucurr.htm">http://www.health.gov.au/internet/main/publishing.nsf/Content/cda-surveil-ozflu-flucurr.htm</a>]

New Zealand: [http://www.surv.esr.cri.nz/virology/influenza\_weekly\_update.php

Argentina: : <a href="http://www.msal.gov.ar/">http://www.msal.gov.ar/</a> South Africa: <a href="http://www.nicd.ac.za/">http://www.nicd.ac.za/</a> US: <a href="http://www.nicd.ac.za/">www.cdc.gov/flu/weekly/</a>

> Prepared by the Communicable Disease Control Unit Office of the Chief Medical Officer of Health, Tel: (506) 444-3044