

WEEKLY NEW BRUNSWICK INFLUENZA REPORT

Reporting period: June 2 to June 22 2019 (weeks 23-25)

Summary

In New Brunswick, influenza activity continued to decrease in weeks 23 to 25

New Brunswick:

- There have been 21 positive influenza cases in weeks 23-25. To date this season, 3007 cases have been reported, 290 influenza A (H1N1) pdm09, 2295 influenza A (unsubtyped), 62 influenza A (H3), 356 influenza B and 4 had both influenza A and B simultaneously.
- There have been 6 influenza associated hospitalizations during weeks 23-35. So far this season, 619 influenza associated hospitalizations have been reported and 36 deaths.
- The ILI consultation rate was 5.9 consultations per 1,000 patients visits in week 23 and 0.0 consultations in weeks 24 & 25. The ILI rate was below the expected levels for weeks 24 & 25.
- One new ILI outbreak in a school was reported in week 25. So far this season, 16 influenza outbreaks have been reported in nursing homes, 6 in Hospitals, 4 in other settings (Residential facility and Assisted Living) and 18 ILI outbreaks have been reported in schools.

Canada:

Updates from the National Influenza Surveillance will only be available on a monthly basis during the summer months.

International:

Seasonal influenza:

In the temperate zones of the southern hemisphere, influenza detections continued to increase. The 2019 influenza season appeared to have started earlier than previous years in Australia, Chile, South Africa and New Zealand. Influenza A(H3N2) viruses predominated in Oceania and South Africa. Influenza A(H1N1) pdm09 viruses predominated in temperate South America. In Southern Asia and South East Asia, influenza activity was low across reporting countries. In the Caribbean, Central American countries, and the tropical countries of South America, influenza and RSV activity were low in general, with exception of Costa Rica where influenza A virus activity was high. In Eastern, West and Middle Africa, influenza activity was low across reporting countries. In the temperate zone of the northern hemisphere influenza activity returned to inter-seasonal level in most countries. Worldwide, seasonal influenza A viruses accounted for the majority of detections.

Emerging Respiratory Viruses:

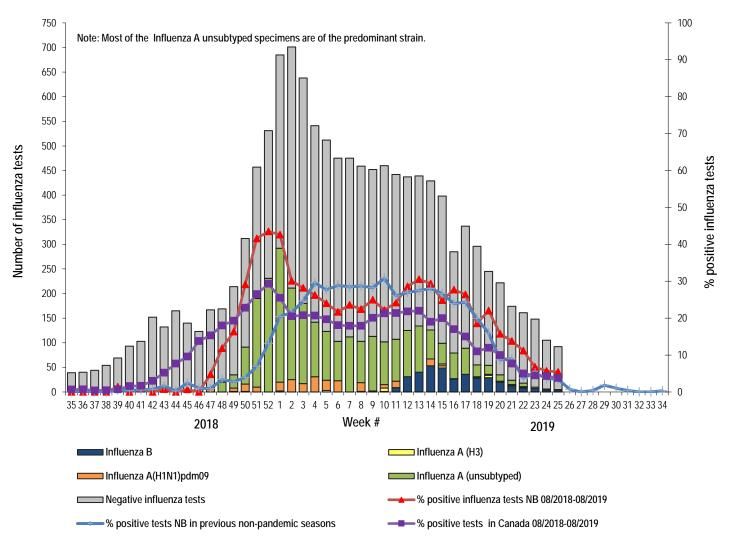
- MERS CoV:
 - o WHO: http://www.who.int/csr/disease/coronavirus infections/en/
 - CDC: http://www.cdc.gov/coronavirus/mers/
 - o Updated Risk Assessment (August 2018): http://www.who.int/csr/disease/coronavirus_infections/risk-assessment-august-2018.pdf?ua=1
- Avian Influenza:
 - WHO: www.who.int/csr/disease/avian influenza/en/index.html

Influenza Laboratory Data¹

- Influenza activity continued to decrease in weeks 23 to 25.
- Twenty-one influenza cases were reported during weeks 23-25, 1 was an influenza A (H3), 5 were A (unsubtyped), and 15 were influenza B.
- Since the beginning of the season, 3007 influenza cases have been reported, 290 influenza A(H1N1)pdm09, 2295 influenza A(unsubtyped), 62 influenza A (H3), 356 influenza B and 4 with co-infection of influenza A & B simultaneously.

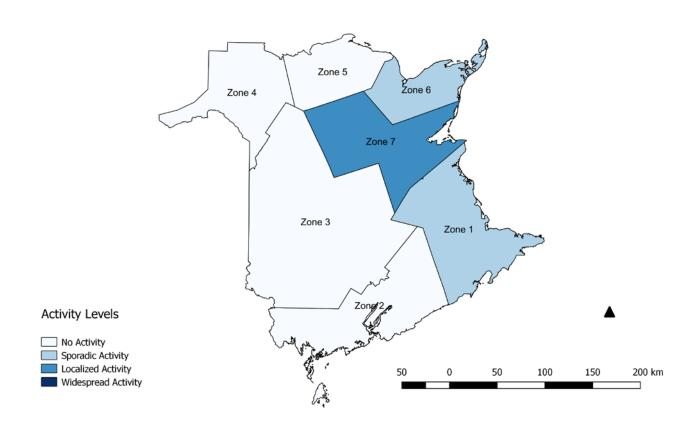
¹ Surveillance specimens are submitted by recruited New Brunswick Sentinel Practitioner Influenza Network (NB SPIN) practitioners, which are comprised of sites in Emergency Rooms, in Family Practice, in First Nations communities, in Nursing Home, in Universities and in Community Health Centers. Diagnostic specimens are submitted by physicians in the community/hospital setting. Influenza laboratory data is comprised of results from surveillance and diagnostic specimens. All laboratory specimens are tested using a real-time PCR assay, which is a rapid detection method designed for detection of all known variants of influenza A and B. All laboratory-confirmed cases are reported for the week when laboratory confirmation was received.

<u>Graph 1</u>: Number and percent of positive influenza specimens² in New Brunswick by week, up to June 22, 2019 (data source: G. Dumont Lab results)



² Total number of positive influenza tests is higher than number of cases since some individuals had co-infection of A & B simultaneously.

Figure 2: Influenza/ILI activity levels³ by Health Zones, in New Brunswick, for week 25, season 2018/2019.



³ No activity is defined as no laboratory-confirmed influenza detections in the reporting week, however, sporadically occurring ILI may be reported. Sporadic activity is defined as sporadically occurring ILI and lab confirmed influenza detection(s) with no outbreaks detected within the influenza surveillance region.

<u>Localized activity</u> is defined as evidence of increased ILI with lab confirmed influenza detection(s) and outbreaks in schools, hospitals, residential institutions and/or other types of facilities occurring in less than 50% of the influenza surveillance region.

<u>Widespread activity</u> is defined as evidence of increased ILI with lab confirmed influenza detection(s) and outbreaks in schools, hospitals, residential institutions and/or other types of facilities occurring in greater than or equal to 50% of the influenza surveillance region.

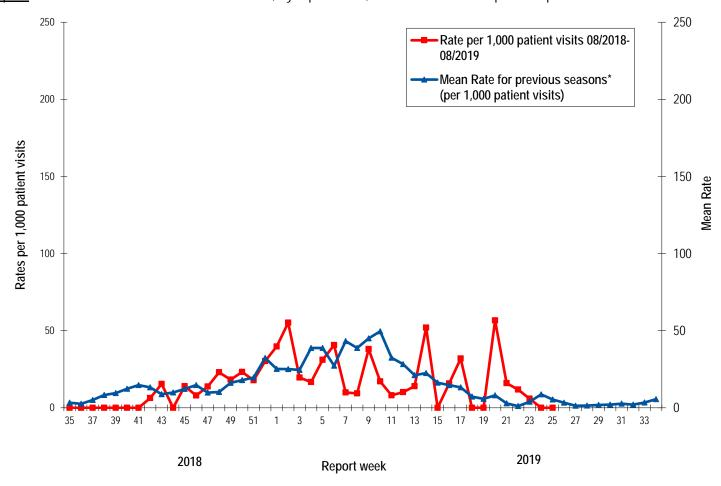
<u>Table 1</u>: Positive influenza cases by Health Region, in New Brunswick for reporting week, cumulative current and previous seasons. (data source: G. Dumont lab results up to June 22, 2019)

	Reporting period:						Cumulative: (2018/2019 season)					Cumulative: (2017/2018 season)						
	June/02/2019-June/22/2019						Aug./26/2018 –June/22/2019					Aug./27/2017 –Aug./25/2018						
Zone	А				В	A & B co- infection	A B A & B co-infection					А			В	A & B co- infectio n		
	A(H3)	(H1N1) pdm09	Unsubty ped/ Other	A Total	Total	Total	A(H3)	(H1N1) pdm09	Unsubty ped/ Other	A Total	Total	Total	(H3)	(H1N1) pdm09	Unsubty ped/ Other	A Total	Total	Total
Zone 1	0	0	4	4	5	0	29	97	1163	1289	130	3	102	12	575	689	756	11
Zone 2	0	0	0	0	4	0	6	47	293	346	58	0	32	3	126	161	158	1
Zone 3	0	0	0	0	1	0	9	39	260	308	3	0	63	3	194	260	163	3
Zone 4	0	0	0	0	0	0	2	28	135	165	6	0	19	2	53	74	84	0
Zone 5	0	0	1	1	0	0	2	20	84	106	127	1	9	0	8	17	6	0
Zone 6	0	0	0	0	3	0	5	36	200	241	14	0	38	3	75	116	68	0
Zone 7	1	0	0	1	2	0	9	23	160	192	18	0	17	2	72	91	63	0
Total NB	1	0	5	6	15	0	62	290	2295	2647	356	4	280	25	1103	1408	1298	15

2) ILI Consultation Rates⁴

- For week 23, the ILI consultation rate was 5.9 consultations per 1,000 patients visits and for weeks 24 & 25 was 0.0 consultations. The ILI rate was below the expected levels for weeks 24 & 25.
- During week 23-25, the sentinel response rate varied between 19% and 27%, for both the FluWatch sentinel physicians and the NB SPIN practitioners.

Graph 2: ILI Consultation Rates in New Brunswick, by report week, season 2018/19 compared to previous seasons*



^{*} The mean rate was based on data from the 1996/97 to 2017/2018 seasons and excludes the Pandemic season (2009/10).

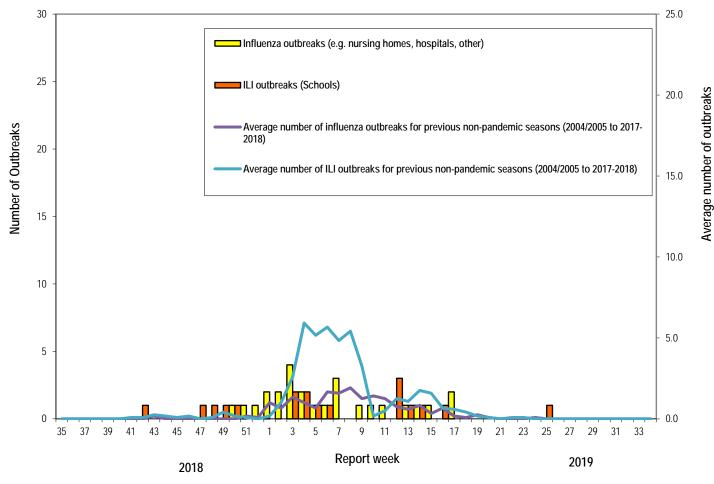
⁴ A total of 28 practitioner sites (16 FluWatch sentinel physicians and 12 NB SPIN sites) are recruited this season to report the number of ILI patients and total patient consultations one day during a reporting week.

3) ILI and Laboratory-Confirmed Outbreak Data

<u>Table 2</u>: ILI activity/outbreaks in New Brunswick nursing homes and schools for the reporting week, current and previous seasons.

	June	Reporting period: e/02/2019–June/22/2019	Cumulative # of outbreaks	Cumulative # of outbreaks		
	Lab-confirmed outbreaks in Nursing homes ⁵	ILI school outbreaks ⁶	Lab-confirmed outbreaks in Other settings ⁴	season 2018-2019	season 2017-2018	
Zone 1	0 out of 13	0 out of 74	0	12	9	
Zone 2	0 out of 16	0 out of 81	0	13	11	
Zone 3	0 out of 14	0 out of 95	0	6	21	
Zone 4	0 out of 6	0 out of 22	0	1	1	
Zone 5	0 out of 2	0 out of 18	0	0	0	
Zone 6	0 out of 9	0 out of 35	0	4	3	
Zone 7	0 out of 4	1 out of 27	0	8	3	
Total NB	0 out of 64	1 out of 352	0	44	48	

<u>Graph 3</u>: Number of Influenza Outbreaks (nursing homes, hospitals, other) and ILI Outbreaks (schools) reported to Public Health in New Brunswick, by report week, season 2018/19.



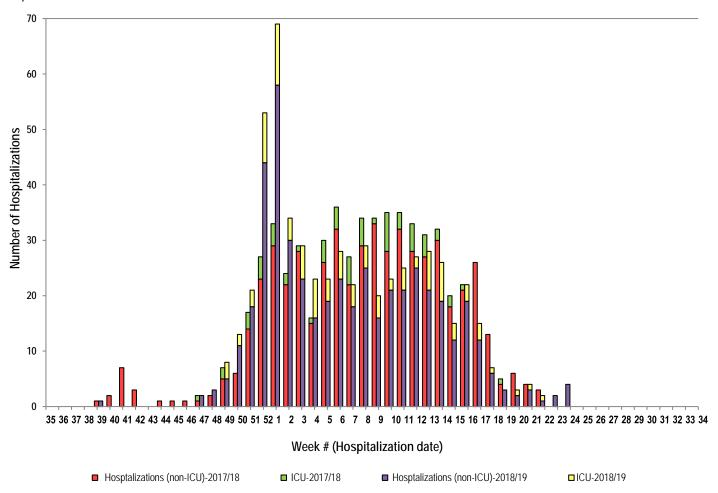
⁵ Two or more ILI cases within a seven day period, including at least one laboratory-confirmed case of influenza. Outbreaks are reported in the week when laboratory confirmation is received.

6

⁶ Schools reporting greater than 10% absenteeism which is likely due to ILI.

4) Influenza associated Hospitalization⁷ and Death⁸ Surveillance⁹

<u>Graph 4</u>: Influenza associated Hospitalizations and ICU admissions in New Brunswick, by week of hospitalization for current and past season.*



^{*}Those who had been hospitalized 15 days or more prior to laboratory confirmation date were excluded from the graph

<u>National Flu Watch Program</u> - Additional information on influenza activity in Canada and around the world is available on the Public Health Agency of Canada's website at: http://www.phac-aspc.gc.ca/fluwatch/

Other Links:

World-http://www.who.int/influenza/surveillance_monitoring/updates/latest_update_GIP_surveillance/en/index.html

Europe: http://www.ecdc.europa.eu/en/healthtopics/seasonal_influenza/epidemiological_data/Pages/Weekly_Influenza_Surveillance_Overview.aspx

PAHO: http://new.paho.org/hq/index.php?option=com_content&task=blogcategory&id=805&Itemid=569]

Australia: http://www.health.gov.au/internet/main/publishing.nsf/Content/cda-surveil-ozflu-flucurr.htm]

New Zealand: [http://www.surv.esr.cri.nz/virology/influenza_weekly_update.php

Argentina: http://www.msal.gov.ar/
South Africa: http://www.nicd.ac.za/
US: www.cdc.gov/flu/weekly/

Prepared by the Communicable Disease Control Unit, Office of the Chief Medical Officer of Health, Tel: (506) 444-3044

^{**}Thirty-six deaths have been reported so far in season 2018-2019.

⁷ Hospitalizations (including ICU admissions) are influenza associated; they may or may not be due to influenza.

 $^{^{8}}$ Deaths are influenza associated; influenza may not be the direct cause of death.

⁹ In early January 2014, the Office of the Chief Medical Officer of Health implemented a new provincial surveillance system in collaboration with the Regional Health Authorities to monitor influenza-associated hospitalizations, intensive care unit admissions and deaths. A standardized Enhanced Surveillance Form is used to collect data on hospitalizations.